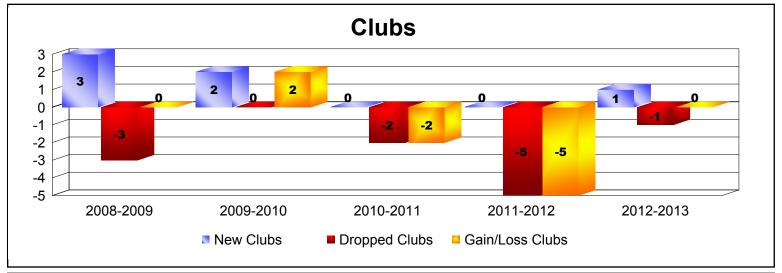
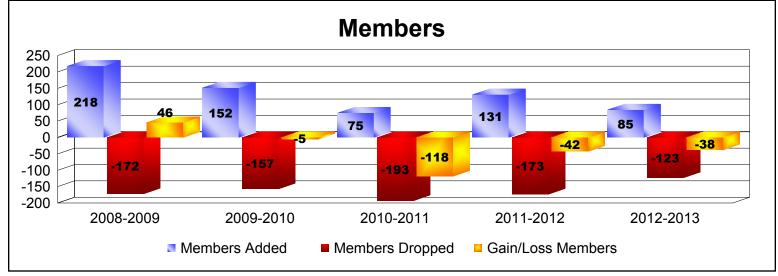
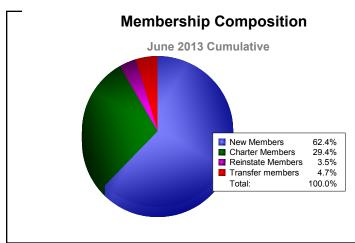
District 7 N

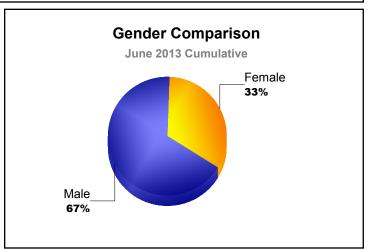
As of June 2013 Cumulative

Year	New Clubs	Dropped Clubs	Gain/ Loss Clubs	New Members	Charter Members	Reinstate Members	Transfer Members	Total Member Added	Total Members Dropped	Gain/ Loss Members
2008-2009	3	-3	0	100	109	8	1	218	-172	46
2009-2010	2	0	2	79	62	3	8	152	-157	-5
2010-2011	0	-2	-2	68	0	5	2	75	-193	-118
2011-2012	0	-5	-5	107	0	22	2	131	-173	-42
2012-2013	1	-1	0	53	25	3	4	85	-123	-38
Average	1	-2	-1	81	39	8	3	132	-164	-31









MBR0065 Page 1 of 1 9/12/2013 11:21:22AM